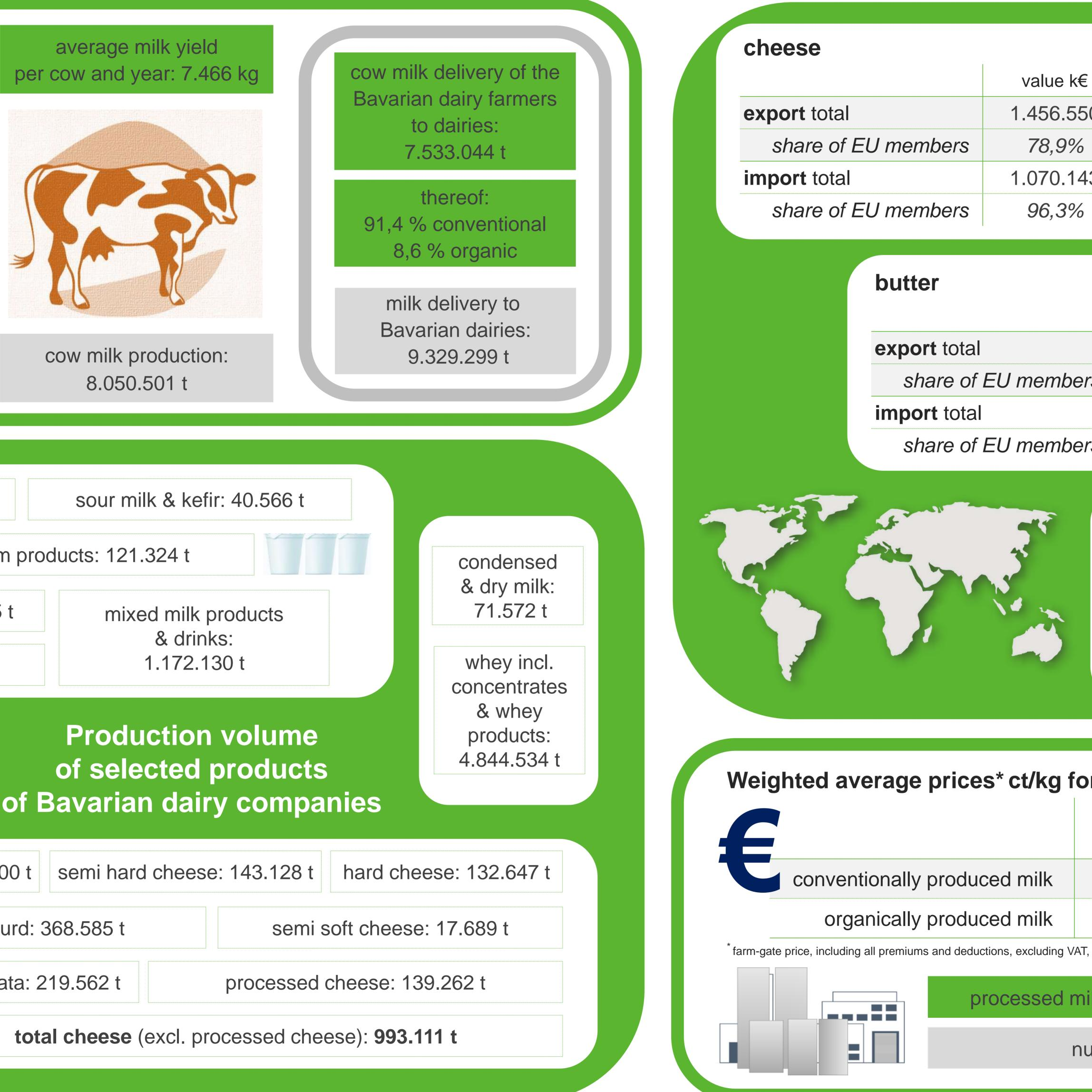
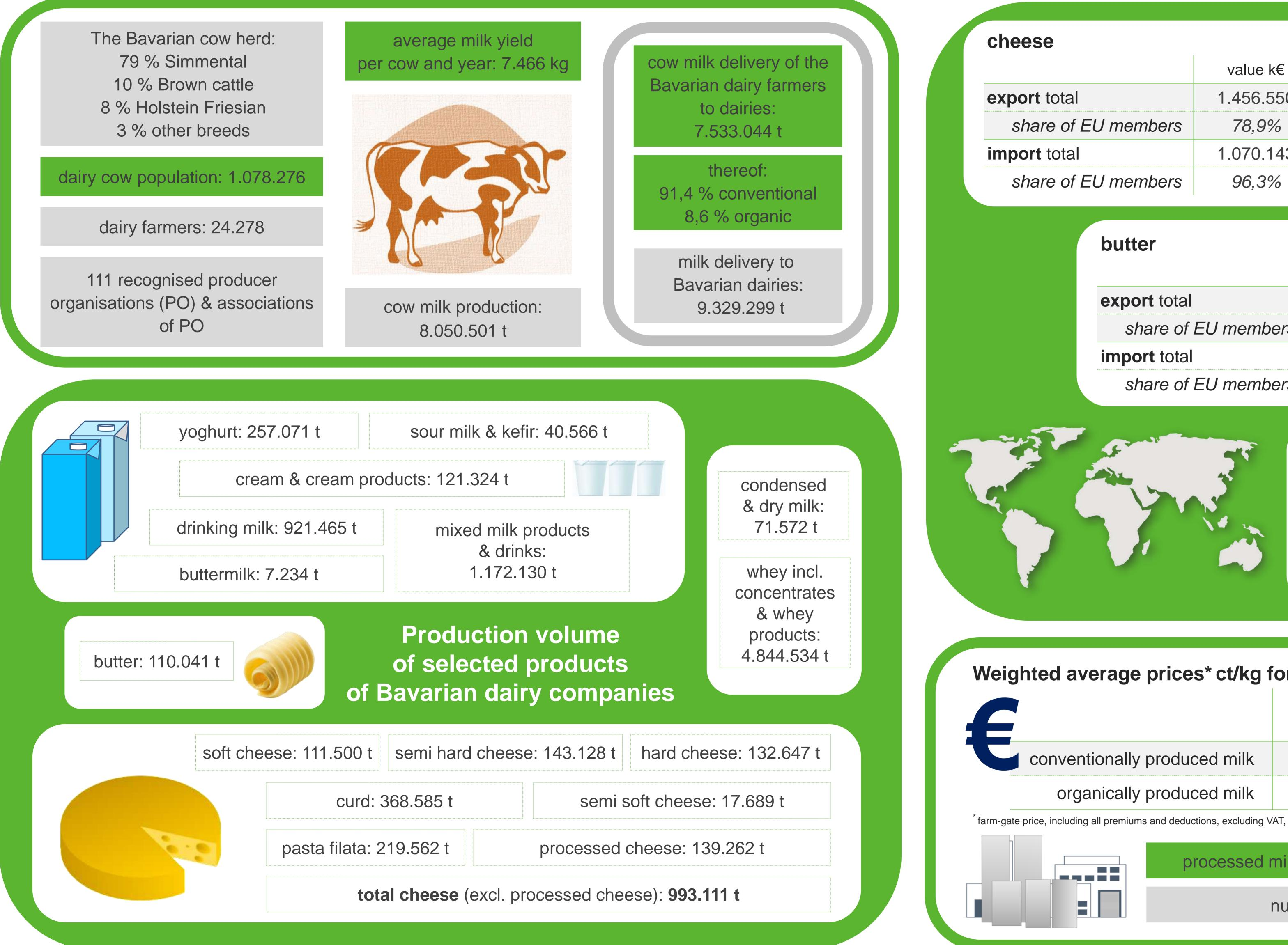


Facts and Figures on the Bavarian Dairy Sector in 2022

The Bavarian cow herd: 79 % Simmental 10 % Brown cattle 8 % Holstein Friesian



111 recognised producer of PO



Bavarian State Research Center for Agriculture Institute for Food and Market

Menzinger Straße 54, 80638 München, www.LfL.bayern.de

cheese		
	value k€	volume kt
export total	1.456.550	884
share of EU members	78,9%	86,9%
mport total	1.070.143	1.307
share of EU members	96,3%	99,6%

	value k€	VC
export total	128.239	
share of EU members	93,2%	S
import total	75.986	
share of EU members	96,4 %	g

other dairy products

export total share of EU members **import** total share of EU members

Weighted average prices* ct/kg for cow milk in Bavaria

real fat & protein cont


conventionally produced milk	52,07
organically produced milk	57,39


^{*} farm-gate price, including all premiums and deductions, excluding VAT, excluding final and back payments

processed milk: 11.228 kt

number of reporting dairy companies: 55

number of plants of reporting dairy companies: 77





2
a

standardised content fat 4,0 % & protein 3,4 %
51,14
57,16