

Bavarian State Research Center for Agriculture

Institute for Food and Market



Foreign dairy trade

of Bavaria

Facts and Figures on the Bavarian Dairy Sector in 2021


The Bavarian cow herd: 79 % Simmental 10 % Brown cattle 8 % Holstein Friesian 3 % other breeds

dairy cow population: 1.086.209

dairy farmers: 25.208

114 recognised producer organisations (PO) & associations of PO pool 14.055 dairy farmers

average milk yield per cow and year: 7.468 kg



cow milk production: 8.111.486 t

cow milk delivery of the Bavarian dairy farmers to dairies: 7.590.402 t

thereof: 91.9 % conventional 8,1 % organic

milk delivery to Bavarian dairies: 9.412.466 t

condensed

& dry milk:

70.742 t

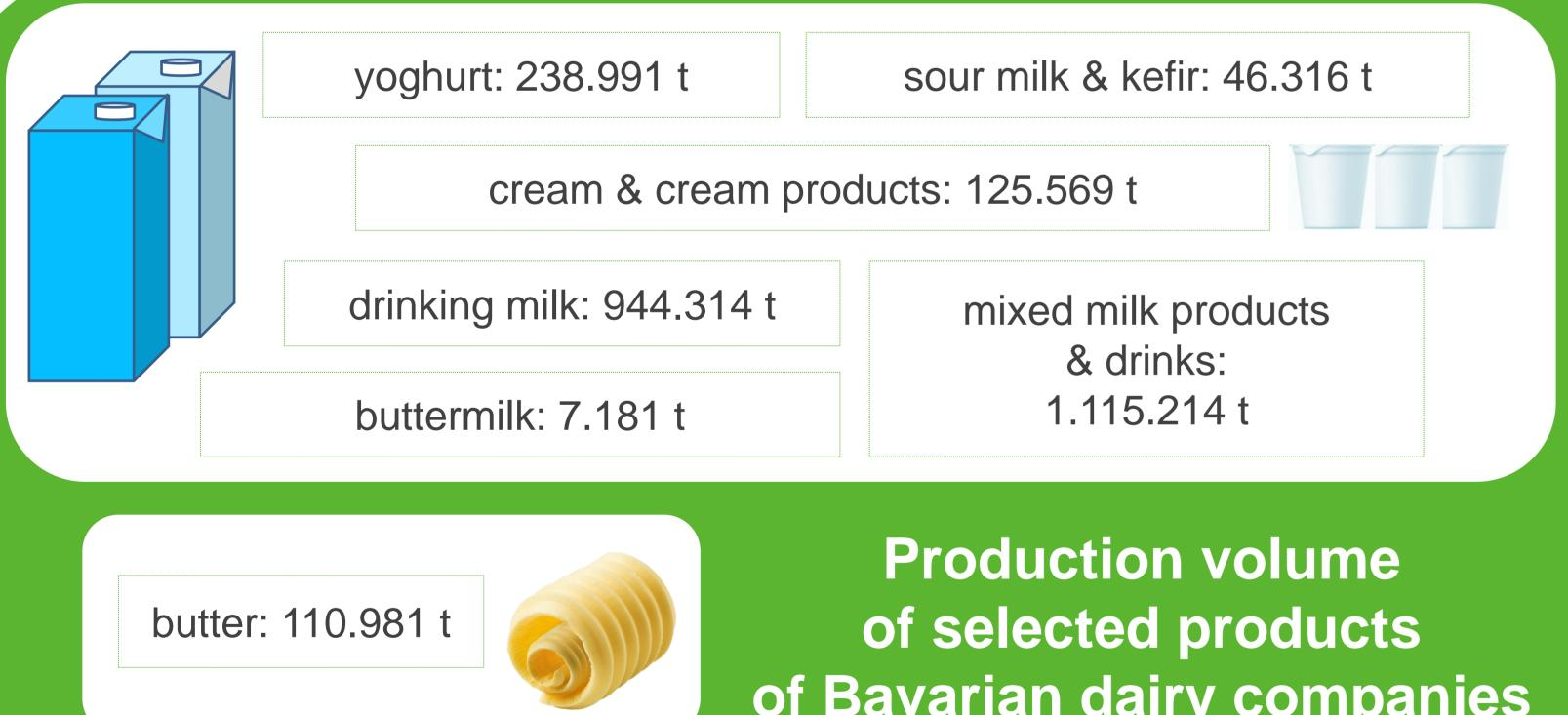
whey incl.

concentrates

& whey

products:

4.869.053 t



of Bavarian dairy companies

soft cheese: 112.136 t semi hard cheese: 145.924 t hard cheese: 133.423 t

curd: 375.221 t semi soft cheese: 17.772 t pasta filata: 211.983 t processed cheese: 139.670 t total cheese (excl. processed cheese): 996.460 t

cheese value k€ volume kt **export** total 1.705.660 499 share of EU members 89,0% 89,9% 1.154.665 228 **import** total

share of EU members

last update: April 2022, EU 27 share of EU members 89,5% 95,2% butter value k€ volume kt 89.396 **export** total 18 share of EU members 91,3% 91,5%

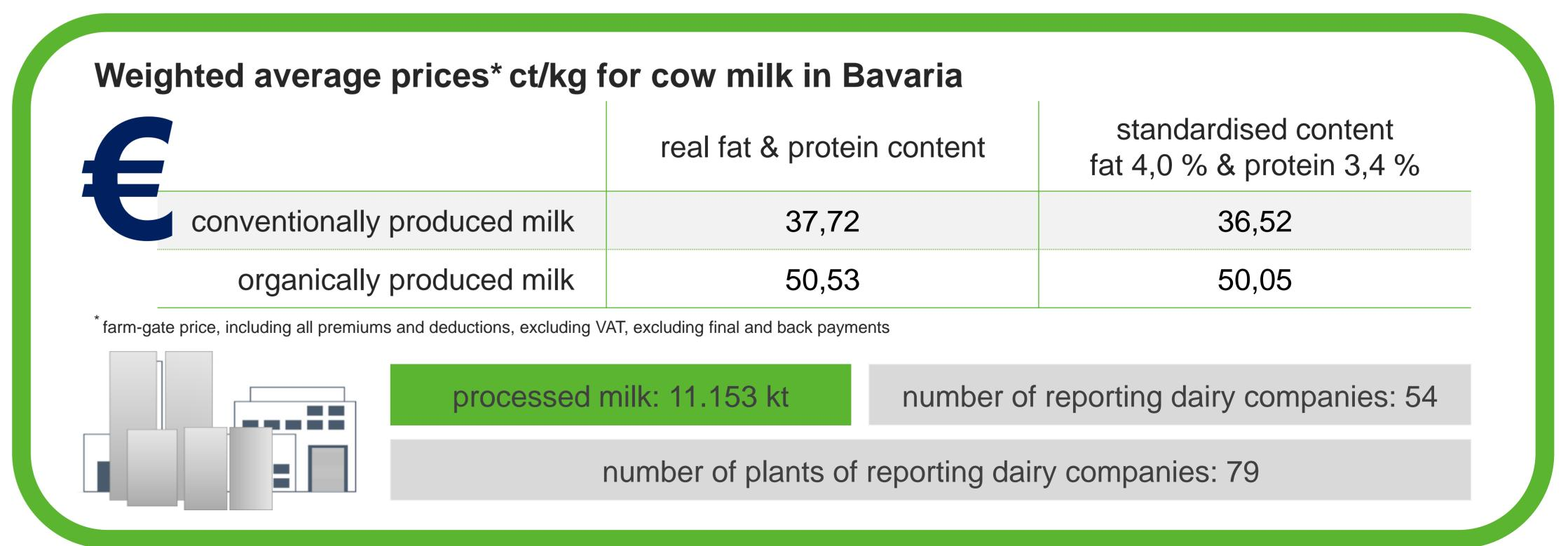
12

100,0 %



import total

other dairy products		
	value k€	volume kt
export total	1.173.280	911
share of EU members	78%	87,5%
import total	872.876	1.400
share of EU members	95,4%	99,3%



50.335

99,8 %